

MELA Sensortechnik GmbH D-07987 Mohlsdorf (Thüringen) · Germany Tel. +49(0)3661-62704-0 · Fax +49(0)3661-62704-20 E-mail:mela@melasensor.de · Internet: www.galltec-mela.de





CE

VC series resistant to ammonia

Technical data

Humidity

measuring range	0100%rh
accuracy (MB 2090% rh at 1540°C) ±3% rh
accuracy < 20% rh and > 90% rh	±5% rh
at <15°C, >40°C	<0.1%/K additional
response time (at calm air)	< 20 s

Temperature

measuring element (ref. DIN EN 60751) Pt 100 c	
measuring range70	С°С
accuracy	
01V (-2770°C) ±0,	2 K
010V (-2970°C) ±0,	2 K
420mA ±0,	3 K
at <10°C, >40°C ±0.007K/K additio	nal

Other data

ambient temperature40+80°C
degree of protection sensor/electronics IP 30/IP 65
operating voltage:
current output 1230V DC
voltage output (010V) 1530V DC
voltage output (01V) 630V DC
load resistance (010V, 01V) \geq 10k Ω / \geq 2 k Ω
load (current-output)acc. diagramm
power consumption
010V, 2 x 01V< 5 mA
01V
minimum air speed
2 x 420mA≥1.5 m/s
420 mA, 2 x 010 V≥1 m/s
010V, 2 x 01V≥0.5 m/s
self-heating coefficient Pt100 (v=2 m/s in air) 0.2 K/mW
material high-grade steel

directive about electromagnetic compatibility

2004/108/EG

DIN EN 61326-1	issue 10/06
DIN EN 61326-2-3	issue 05/07

Product info sheet no. C 4.4 Humidity/-temperature sensors

special sensors for use in gases containing "ammonia"

Description

MELA®-Humidity/-temperature sensors in the VCx/11 series are compact sensors in a rod-type design. They are available with a 1.5 m connecting cable for measuring the relative humidity or the relative humidity and the temperature in air and other gases. The sensor can be used in areas contaminated with a variety of pollutants (e.g. ammonia), without damaging the element or falsifying its measuring value. However the sensor is not resistant to all harmful substances, you are recommended to contact the manufacturer in special cases.

All the sensors in the series are equipped with *ZE 26-type membrane filters*. For special applications other filters can be used as well (product info sheet no. F 5.1).

Use of capacitive **MELA®-humidity sensor elements** is a guarantee of:

- high long-term stability
- almost linear characteristic curve
- good dynamic performance
- resistance to dew formation
- small hysteresis.

Type version

measured variable	output	series VC with cable
_	01V	FVC 1/11
F rel. humidity	010V	FVC 2/11
Tel. Humaity	420mA	FVC 3/11
с	01V Pt100	CVC 1/11
r.h. + Pt100	010V Pt100	CVC 2/11
	420mA Pt100	CVC 3/11
	2 x 01V	KVC 1/11
K r.h. + temp.	2 x 010 V	KVC 2/11
i.ii. · temp.	2 x 420mA	KVC 3/11
weight		150 g

special versions available on request

This information is based on current knowledge and is intended to provide details of our products and their possible applications. It does not, therefore, act as a guarantee of specific properties of the products described or of their suitability for a particular application. It is our experience that the equipment may be used across a broad spectrum of applications under the most varied conditions and loads. We cannot appraise every individual case. Purchasers and/or users are responsible for checking the equipment for suitability for any particular application. Any existing industrial rights of protection must be observed. The perfect quality of our products is guaranteed under our General Conditions of Sale. Issue: July 2011 C44_E. Subject to modifications.

Application recommendations

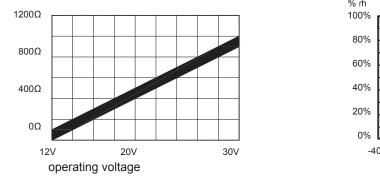
Install the *MELA®-humidity/-temperature sensors* at a place in the room, plant or equipment where characteristic levels of humidity occur. Mounting close to heathers, windows, or outside walls should be avoided.

The specified minimum air speed and - with current output - the load according to the operating voltage (diagram) should be complied with in the case of the VC series. Deviations may lead to additional measuring faults resulting of the self-heating of the sensor (clocked operation will help to avoid this).

Install the sensor horizontally or with the sensor element pointing downwards. Avoid water ingress. Dew formation and splashes do not damage the sensor, although corrupted measurement readings are recorded until all the moisture on and directly around the sensor element has dried up. Dust does not cause any harm to the humidity sensor, however, it does affect dynamic performance. We advise you to use a **ZE13-type sintered filter** at high air speeds (≥8m/s). As additional protection against rainfall and sunlight we recommend that you use the **ZA 161/1-type** weather guard (product info sheet F 5.1).

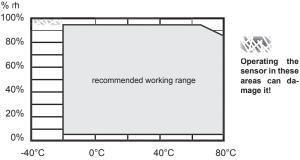
Do not touch the highly sensitive sensor element. For mounting supports we recommend a *console type 20.009* and an *attachment plate type ZA 25* (Product info sheet No. F5.1). In order to check functioning in the place of installation, we recommend that you use the *ZE 31/1-type MELA®-humidity standard* (product info sheet no. F 5.2).

Please consult the *application instructions for the sensing elements* (product info sheet no. A 1) or check with the manufacturer for further information which you need to bear in mind when using humidity sensors with capacitive sensing elements.

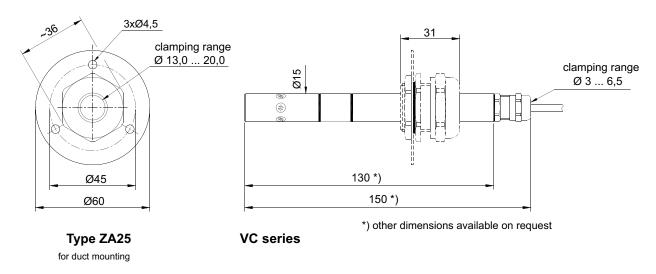


Load at current output

Humidity working range



Dimensions



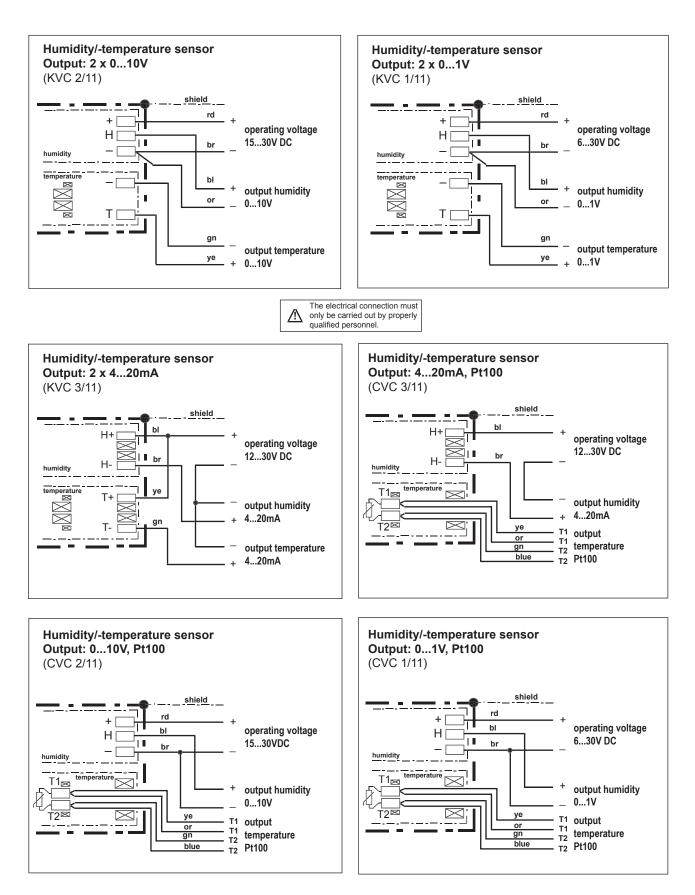
(Please order seperately)

Connection diagram

Humidity/-temperature sensors

Special sensors in a high-grade steel housing for use in gases containing ammonia

VC series



Connection diagram

Humidity/-temperature sensors

Special sensors in a high-grade steel housing for use in gases containing ammonia

VC series

